500 TERMINAL STREET

FOR LEASE



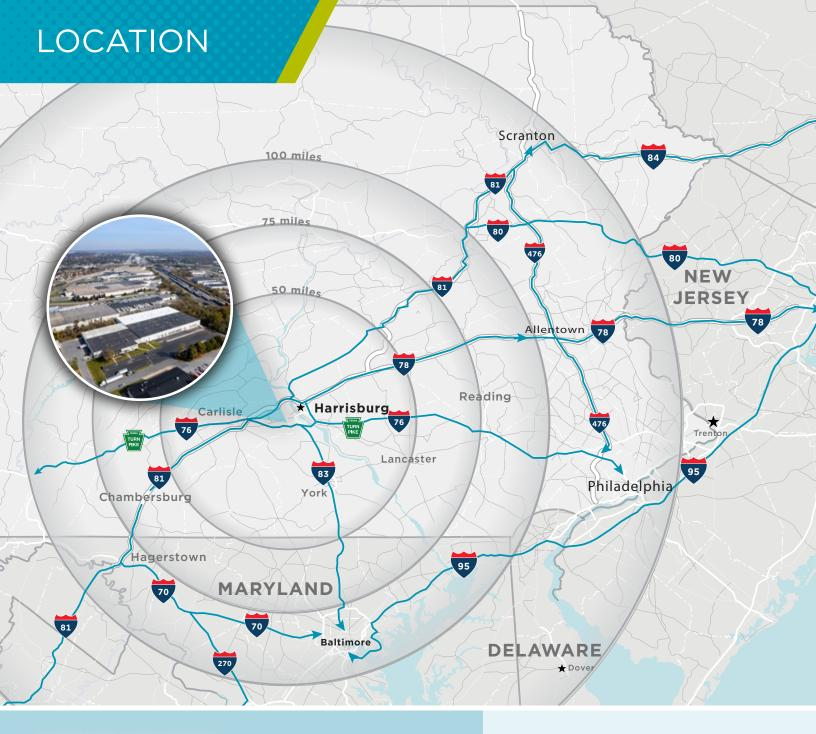
Gerry Blinebury

Executive Vice Chair +1 717 231 7291 gerry.blinebury@cushwake.com Allie Gaeta

Senior Director +1 717 231 7461

allie.gaeta@cushwake.com





DRIVE TIMES:

HARRISBURG, PA 6 Miles

LANCASTER, PA 40 Miles

PHILADELPHIA, PA 103 Miles YORK, PA 21 Miles

BALTIMORE, MD73 Miles

NEW YORK, NY 190 Miles








81 10 Minutes from I-81





LOCAL MAP

500 TERMINAL STREET





PRIME LOCATION in Cumberland County off Exit 4 from Rt. 11, providing access to major metropolitan areas including Baltimore, Washington D.C., Philadelphia, and New York.



SUPERIOR, LAST-MILE warehouse opportunity in a densely populated Cumberland County.



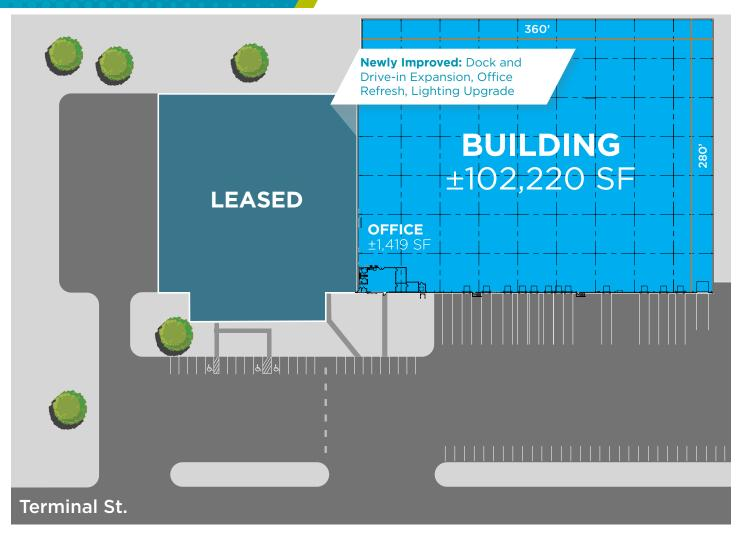
STRONG WORKFORCE in Cumberland County with approximately 25% of the employed population being blue collar workers.





BUILDING SPECS

FOR LEASE



±102,220

±1,419

OFFICE SPACE

±12 DOCK DOORS

24' CLEAR HEIGHT

AVAILABLE AREA	±102,220 SF	CLEAR HEIGHT	24'
AVAILABLE DIMENSIONS	360' X 280'	DOCK DOORS	12
OFFICE AREA	±1,419 SF	DRIVE-IN DOOR	1
ACREAGE	6.58 ACRES	AUTO PARKING	±36 AUTO PARKING SPACES
COLUMN SPACING	40'x40'	FIRE PROTECTION	WET
CONSTRUCTION	BLOCK	LIGHTING	LEDs on Motion

For More Information, Please Contact:

Gerry Blinebury

Executive Vice Chair +1 717 231 7291 gerry.blinebury@cushwake.com **Allie Gaeta**

Senior Director +1 717 231 7461

allie.gaeta@cushwake.com



