SPRING STUEBNER

±3.26 ACRES SPRING, TEXAS 77389



KRISTEN MCDADE

Managing Director T: +1 713 331 1796 kristen.mcdade@cushwake.com

MATTHEW DAVISSenior Director

Senior Director T: +1 713 331 1798 matthew.davis@cushwake.com

CHARLIE MCGAHREN

Associate T:+1 713 331 1772 charlie.mcgahren@cushwake.com







DEMOGRAPHICS

3 miles

11111111

HOUSEHOLDS



67,872 2024 Total Population

\$122,055



24,823 2024 Total







\$329,114 2024 Average Home

POPULATION



.28%

2024-2029 Population: Compound Annual Growth Rate



Male Population



49% Female Population

80,256



Population

60% 2024 Daytime Population: Workers

EMPLOYMENT



2024 Daytime Population: Residents



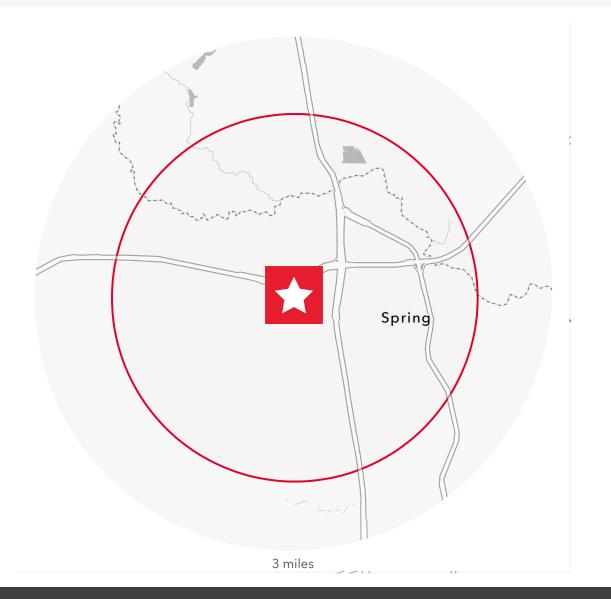
2,839.1

2024 Daytime Population Density (Pop per Square Mile)



3,576 2024 Total





EDUCATIONAL ATTAINMENT

18%

High School Diploma

4% GED/Alternative Credential

20% Some College/ No Degree

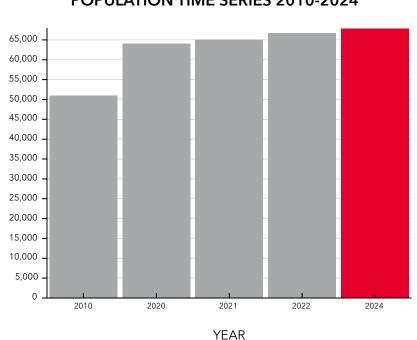
Associate's Degree

Bachelor's

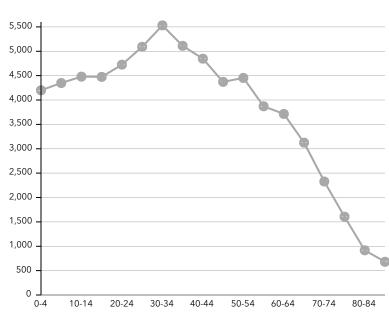
Degree

15% Graduate/ Professional Degree

POPULATION TIME SERIES 2010-2024



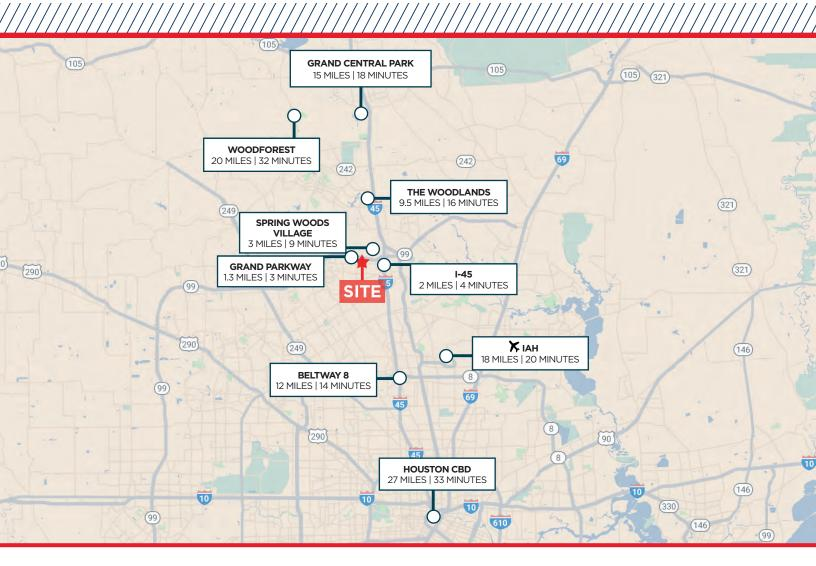
POPULATION BY AGE GROUP





SPRING STUEBNER

±3.26 ACRES SPRING, TEXAS 77389



- ±3.26 acres at the NWC of Spring Stuebner Rd. and MeadowHill Dr. with 431.9' of frontage along Spring Stuebner Rd. and 268.4' of frontage along MeadowHill Dr., 1 curb cut on Spring Stuebner
- Easy Access to I-45, Grand Parkway, and Hardy Toll Rd.

Contact Broker for pricing

KRISTEN MCDADE

Managing Director T: +1 713 331 1796 kristen.mcdade@cushwake.com

MATTHEW DAVIS

Senior Director T: +1 713 331 1798 matthew.davis@cushwake.com

CHARLIE MCGAHREN

Associate T:+1 713 331 1772 charlie.mcgahren@cushwake.com

