

200 FRANCIS MARION WAY FOUNTAIN INN, SOUTH CAROLINA

PROPERTY FEATURES

BUILDING SIZE: ± 306,600 square feet

AVAILABLE SPACE: ±56,600 square feet

CLEAR HEIGHT: 36'

HVAC: 100%

DOCK DOORS: 6, 1 leveler

DRIVE-INS: 1

COLUMN SPACING: 56 feet wide x 50 feet deep


LIGHTING: LED

POWER: 4,000 amps, 480 volts,3 phase

SPRINKLER: ESFR

PARKING: 60 Auto Spaces

SUB-LEASE RATE: Call Broker for Details

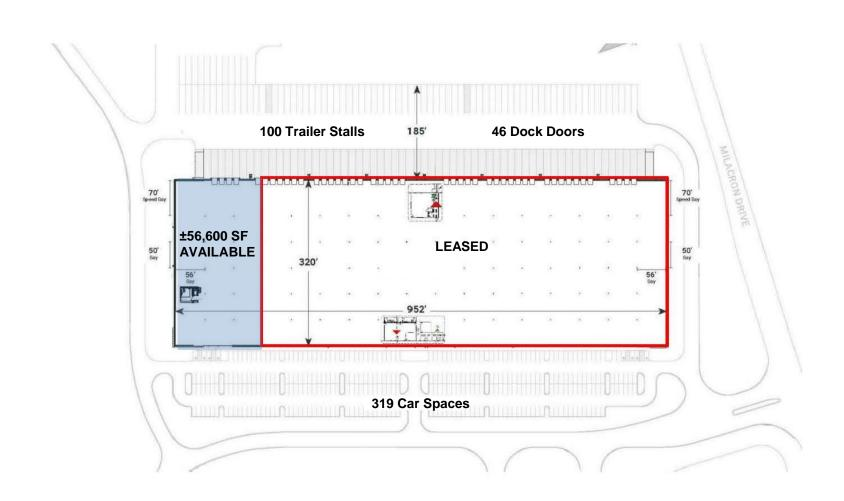


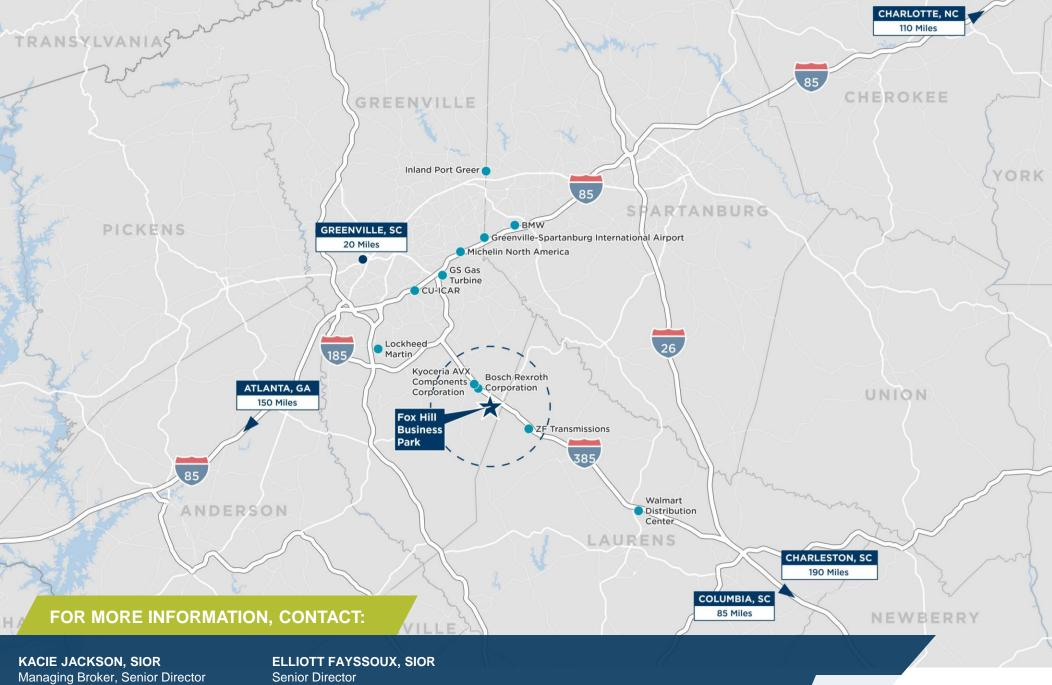


200 FRANCIS MARION WAY

FOUNTAIN INN, SOUTH CAROLINA

Site Plan





Managing Broker, Senior Director +1 864 370 8193 kacie.jackson@cushwake.com

Senior Director +1 864 370 8190 elliott.fayssoux@cushwake.com

©2023 Cushman & Wakefield. All rights reserved. The material in this presentation has been prepared solely for information purposes and is strictly confidential. Any disclosure, use, copying or circulation of this presentation (or the information contained within it) is strictly prohibited, unless you have obtained Cushman & Wakefield's prior written consent. The views expressed in this presentation are the views of the author and do not necessarily reflect the views of Cushman & Wakefield. Neither this presentation nor any part of it shall form the basis of, or be relied upon in connection with any offer, or act as an inducement to enter into any contract or commitment whatsoever. NO REPRESENTATION OR WARRANTY IS GIVEN, EXPRESS OR IMPLIED, AS TO THE ACCURACY OF THE INFORMATION CONTAINED WITHIN THIS PRESENTATION, AND CUSHMAN & WAKEFIELD IS UNDER NO OBLIGATION TO SUBSEQUENTLY CORRECT IT IN THE EVENT OF ERRORS.

