FOR LEASE

±1,126,530 SF

Railroad Service Opportunity

11650 Venture Drive Jurupa Valley, CA 91752




_ 11650


1

OVERVIEW

Existing Site Plan

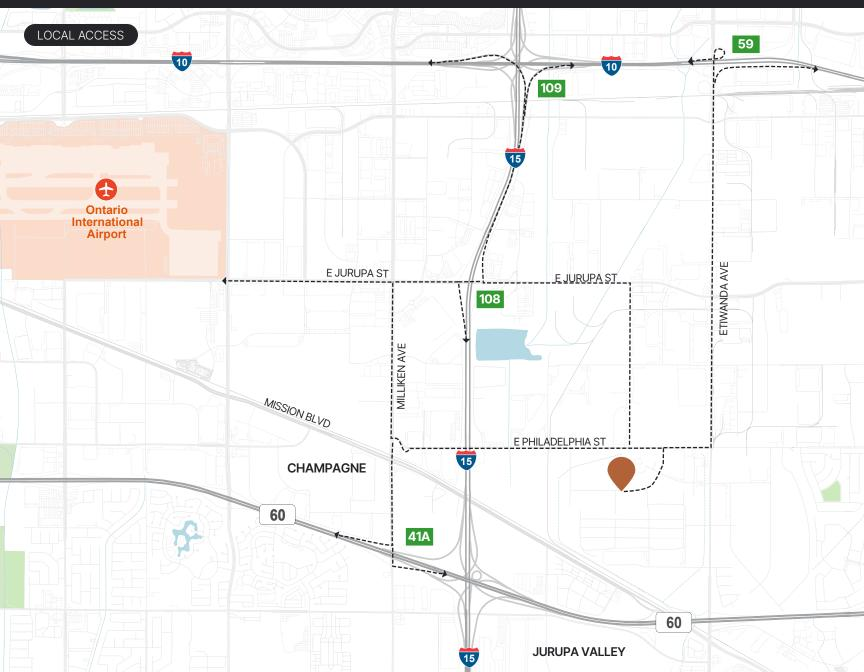


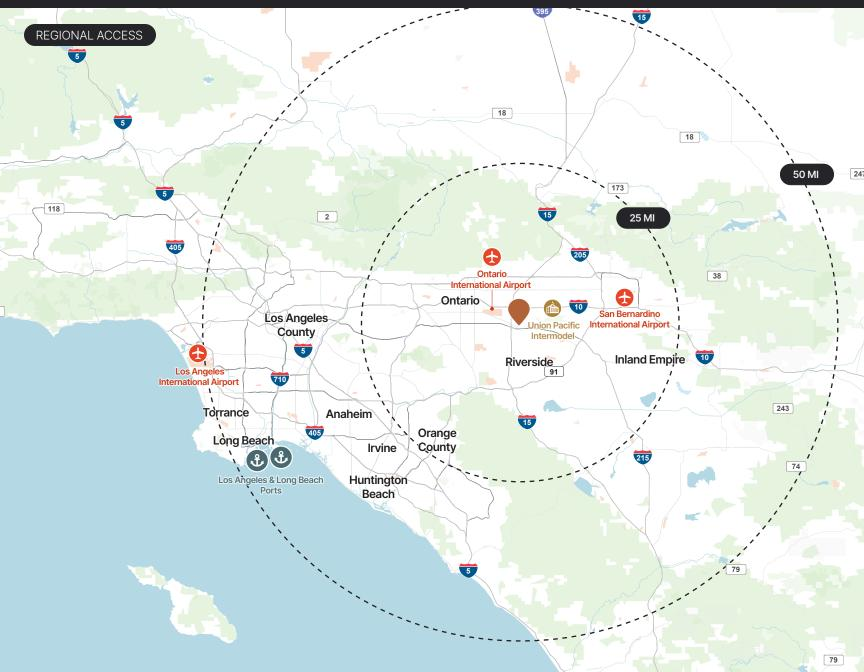
Potential Union Pacific Railroad Service



SPECIFICAT	11650 Venture DriveIONSJurupa Valley, CA 91752
Total Building SF	±1,126,530 SF
Office SF	±13,016 SF
Site Size	62.81 Acres
Zoning	M-M
Clear Height	±32'
Loading Docks	±247
Pit-Levelers	±247
Drive-In Doors	4
Column Spacing	50' x 52'
Loading Format	Cross-dock
Truck Court Depth	136'-185'
Trailer Stalls	±268 (Up to ±385 additional stalls potentially available)
Car Spaces	±248
Sprinkler	ESFR K-14 (upgrade in progress)
Power	4,000 Amps at 480V 3 phase (expandable up to 5,172 amps at 480V 3 phase)
Lighting	LED
Security	Fenced Truck Court
Occupancy	Q2 2026
Rail	Potential Union Pacific Railroad Service











CONTACT INFORMATION



11650 Venture Drive Jurupa Valley, CA 91752

Timothy J. Pimentel, SIOR

Chuck Belden, SIOR

tim.pimentel@cushwake.com (909) 942-4647 CA License 01421452 chuck.belden@cushwake.com (909) 942-4640 CA License 00844840



This is not an offer or acceptance of an offer to lease space. A lease will only be offered or made in a written agreement signed by landlord. No representation or warranty of any kind is made by landlord unless set forth in a written definitive lease executed by the landlord.