FOR SALE 2.3 ACRES TOTAL

Pioneer Trail

RAFASE ED

13300 PIONEER TRAIL EDEN PRAIRIE, MN



ENING CLOUD DY

PROPERTY INFORMATION



JASON MEYER Executive Director +1 952 820 8735 jason.meyer@cushwake.com

KRIS SMELTZER

Executive Managing Director +1 952 837 8575 kris.smeltzer@cushwake.com

- Excellent visibility and access from Highway 212
- Adjacent to Staring Lake Regional Park/trails
- Park-like setting with mature trees
- Minutes to Eden Prairie Center retail area
- Next to Flying Cloud Airport

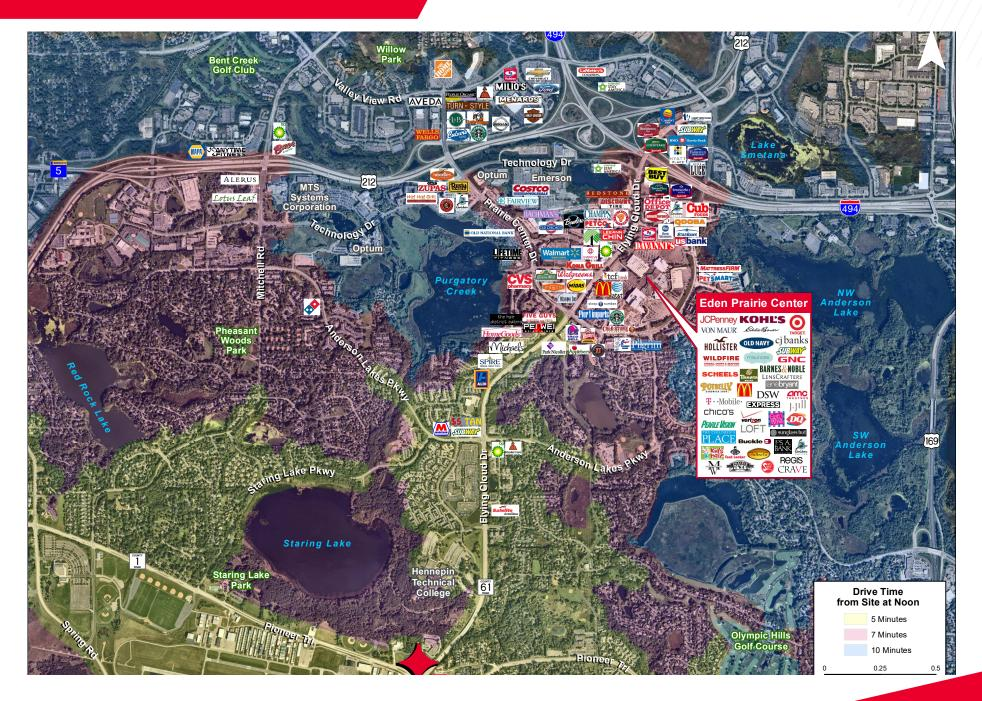
Address	13300 Pioneer Trail Eden Prairie, MN
Land Acreage	Approximately 2.3 Acres
Sale Price	\$1,000,000
Zoning	I-2 Industrial Park, 2 Acre Minimum

HUDSON BROTHEN

Executive Director +1 952 893 8261 hudson.brothen@cushwake.com



AMENITY/DRIVE TIMES



CUSHMAN & WAKEFIELD

ıtll

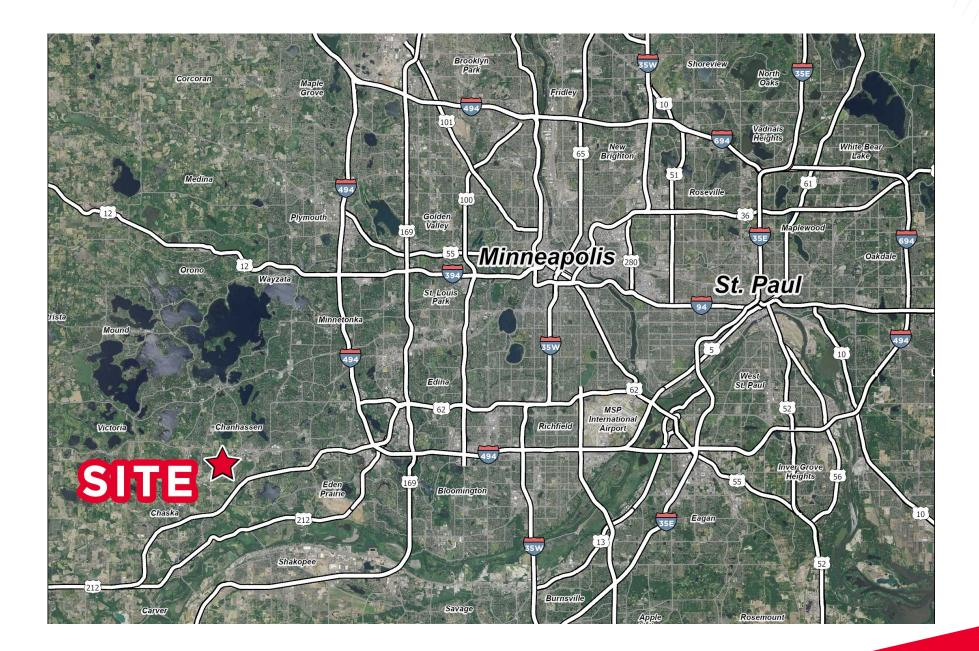
AERIAL

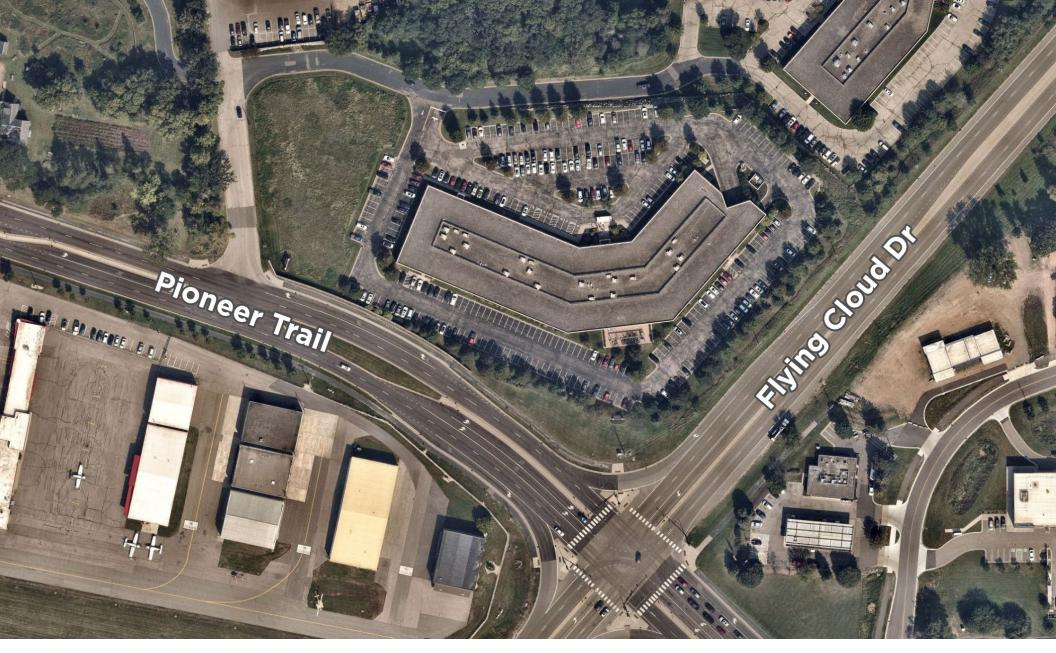




ACCESS AERIAL







JASON MEYER Executive Director +1 952 820 8735 jason.meyer@cushwake.com KRIS SMELTZER Executive Managing Director +1 952 837 8575 kris.smeltzer@cushwake.com HUDSON BROTHEN Executive Director +1 952 893 8261 hudson.brothen@cushwake.com 3500 American Blvd W, Suite 200 Minneapolis, MN 55431 952 831 1000 industrialmn.com

©2025 Cushman & Wakefield. All rights reserved. The information contained in this communication is strictly confidential. This information has been obtained from sources believed to be reliable but has not been verified. NO WARRANTY OR REPRESENTATION, EXPRESS OR IMPLIED, IS MADE AS TO THE CONDITION OF THE PROPERTY (OR PROPERTIES) REFERENCED HEREIN OR AS TO THE ACCURACY OR COMPLETENESS OF THE INFORMATION CONTAINED HEREIN, AND SAME IS SUBMITTED SUBJECT TO ERRORS, OMISSIONS, CHANGE OF PRICE, RENTAL OR OTHER CONDITIONS, WITHDRAWAL WITHOUT NOTICE, AND TO ANY SPECIAL LISTING CONDITIONS IMPOSED BY THE PROPERTY OWNER(S). ANY PROJECTIONS, OPINIONS OR ESTIMATES ARE SUBJECT TO UNCERTAINTY AND DO NOT SIGNIFY CURRENT OR FUTURE PROPERTY PERFORMANCE.

