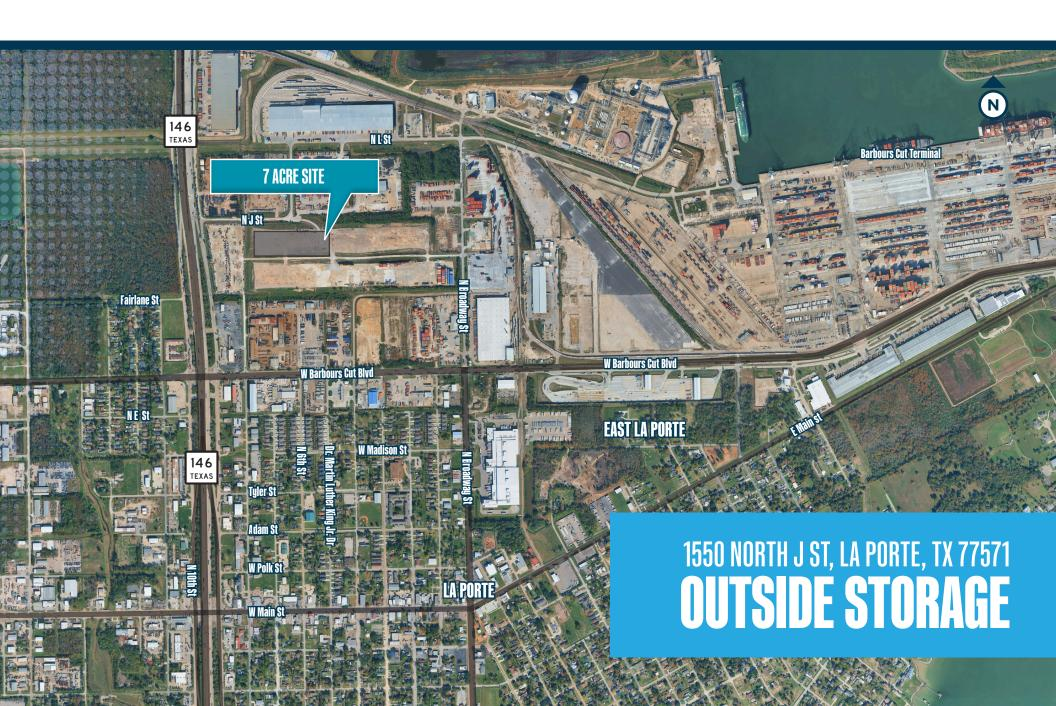


FOR SUBLEASE



PROPERTY HIGHLIGHTS



7 ACRES AVAILABLE



QUICK ACCESS TO HWY 146 & 225



VERY CLOSE PROXIMITY TO CONTAINER TERMINALS



SUBLEASE TERM
THROUGH JUNE 2037



18" GS-100 STABILIZATION

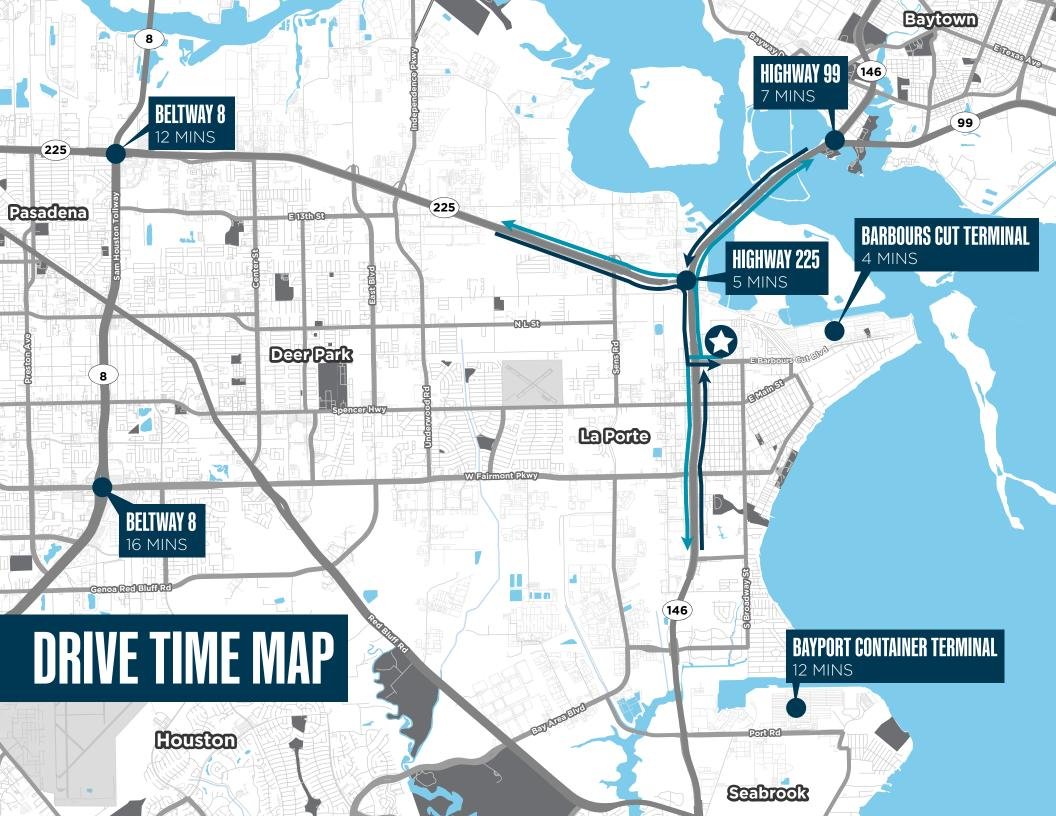


MULTIPLE INGRESS/ EGRESS POINTS VIA HWY 146 & N BROADWAY ST



CONTACT BROKERS FOR PRICING





PORT OF HOUSTON HIGHLIGHTS

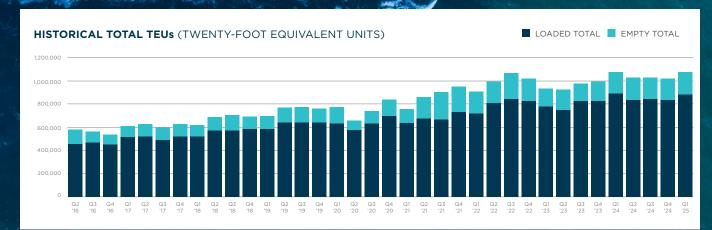


- 5th ranked U.S. container port by total TEUs
- Largest Gulf Coast container port, handling 74% of U.S. Gulf Coast container traffic

The Port of Houston continued strong in the first quarter of the year, exceeding 1.0 TEUs for the fifth consecutive quarter. While continuing to watch closely for shifts in the global market and how that could impact cargo in the region in the upcoming months, activity in the port reamins strong. Breakbulk cargo, particularly steel and project cargo shipments, continue to support the area's energy and manufacturing sectors. Steel import volumes skyrocketed 26% in March compared to March of last year and are up to 10% year-to-date.

QUARTERLY COMPARISON TEU

	2025 Q1	2024 Q1	Difference	% Change
Loaded Inbound	480,645	485,976	-5,331	-1.1%
Loaded Outbound	398,528	404,124	-5,596	-1.4%
Total Loaded	879,173	890,100	-10,927	-1.2%
Total Empties	189,522	179,817	+9,705	+5.4%
Total TEUs	1,068,695	1,069,917	-1,222	-0.1%
Industry Market Vacancy Rate	6.1%	6.8%	-70 basis points	



1550 NORTH J ST, LA PORTE, TX 77571 OUTSIDE STORAGE

For more information, please contact:

MICHAEL FOREMAN

Managing Director

Direct: +1 713 963 2850

Mobile: +1 713 818 6217

michael.foreman@cushwake.com

JACK SULLIVAN

Director

Direct: +1 346 249 8321

Mobile: +1 713 805 0709

jack.sullivan@cushwake.com

